INSTALL GUIDE

NEW CareLink™ Personal uploader

Upload to CareLink to more easily partner with your doctor.



IMPROVE YOUR DOCTOR VISITS BY UPLOADING TO CARELINK







Understand your glucose patterns

Collaborate with your doctor

NEW simplified steps:

- Four-step process to add
- Two-step upload

GET STARTED BY DOWNLOADING THE NEW UPLOADER INSTALL FILES



- Log In
 - Click "How to Install"



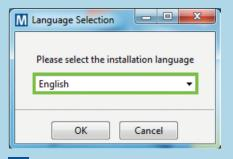
Find the downloaded file

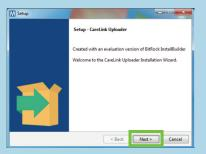


Click the download link

Medtronic

AFTER DOWNLOADING, INSTALL THE UPLOADER







Choose your language


Click "Next"

Click "Next"



- Make sure your CareLink USB or meter are not plugged in and click "OK"
- Click "Finish" to complete the installation

NOW, YOU'RE READY TO UPLOAD



- Upload regularly
- 1 4:19 AM 5:04 AM 2 10:45 PM 11:30 PM 3 10:20 AM- 11:50 AM
 - Evaluate improvements
 - Review trends

- Check Time in Range
- Identify questions



Link with your doctor at your next appointment

INSTALL GUIDE

NEW CareLink™ Personal uploader

Safety Information: CareLink™ software

CareLink software is intended for use as a adjunctive tool to help manage diabetes and is NOT intended to be relied upon by itself. For more details, please consult the User Guide at medtronicdiabetes.com/ support/download-library/ user-guides.

© 2018 Medtronic. All rights reserved. Medtronic, Medtronic logo and Further, Together are trademarks of Medtronic. All other brands are trademarks of a Medtronic company. 940M18156-011 19MAR2018

Medtronic Diabetes 18000 Devonshire Street Northridge, CA 91325 800.646.4633